ORNAMENTAL MOULDINGS

IMPRESSIONS IN WOOD









All Aboard the Ornamental® Express!

The Ornamental® Express takes you on a romantic journey through time and space to the well-springs of architectural detail.

The main stops along the way are our five Carved Collections. Each collection includes a 28" corbel, a bar corbel, other corbels and ornaments and a hand-carved moulding. Each item is available in maple, cherry or resin (Mission items are also available in white oak).

Firelight™ Mantels and Elements™ for Mantels comprise a modular design space for gas fireplaces that is practically unlimited. Choose from Heritage, Federal or Dentil shelves, add a Surround and support them with Colonial, Fluted or Rope turnings or our Classic or Federal Pilaster Kits. The Ornamental® Express also offers Pediments & Pilasters, Appointments, Island Turnings and maple mouldings for cabinetry projects.

Why wait? With the available **Express Delivery** you can receive these items in two weeks. And don't forget: all of these items are available pre-finished (allow an additional two weeks for delivery)!





FIREUGHT Mantel Kits

Shelf Mantels



Heritage Shelf Mantel, Basic Surround Kit, Classic Pilaster Kit, Grape Ornaments.


Shelves





Heritage and Dentil shelves are available in 2', 3', 4', 5', 6', 7', 7'6" and 8' lengths in WHW and Oak.

Ornaments



ELEMENTS[™] for Mantels



Federal



Dentil




Heritage




Maple Turnings



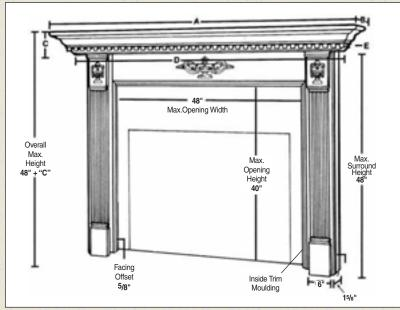
Combinations







Mantel Dimensions



Dentil Mantel, Basic Surround, Classic Pilaster Kit, Urn Ornaments.

- Full surround mantel requires: Shelf Mantel, Basic Surround, Pilaster Kit or Turning Combination and Ornaments.
- For firebox openings up to 36" wide, with 6" of facing material, a 6' mantel shelf and 48" surround are recommended.
- For firebox sizes from 38" to 42" wide, with 6" of facing material, a 6'6" mantel shelf and 54" surround are recommended.

777.7	MANTEL MODEL	A= LENGTH	B= TOP DEPTH	C: HEIG		D= BOTTOM LENGTH	E= BOTTOM DEPTH
1/2/	6' Heritage* 6'6"Heritage*	72" 78"	7½"	4³/	3"	655/₁6" 715/₁6"	41/8"
	6' Dentil* 6'6" Dentil*	72" 78"	8¾"	51/2	é"	64 ⁵ /16" 70 ⁵ /16"	4 ¹¹ /16"
K	6' Federal	72"	7"	31/4	i"	66"	4"
F	6' Renaissance	72"	7"	31/	4"	66"	4"
4	MODEL						
1/2/	48" Surround* 54" Surround*		ax. opening size of 48" wide x 40" high ax. opening size of 54" wide x 40" high		Breast plate, 2 sides and trim moulding Breast plate, 2 sides and trim moulding		
The state of the s	Classic Pilaster* Federal Pilaster	Max. size of 5½" wide x 48" high Max. size of 4½" wide x 48" high		2 pilasters, 2 mantel and plinth blocks 2 pilasters, 2 mantel and plinth blocks			
201	Check your state (or provincial) and local building codes prior to installation. All specifications subject to change without notice.						

All items available in White Hardwood (WHW), noted items (*) also available in Oak.



28" Corbels



Vineyards IM-CA81 41/2"d x 51/2"w x 28"h



Interlacings IM-CA82 41/2"d x 51/2"w x 28"h



Metamorphosis IM-CA83 41/2"d x 51/2"w x 28"h




Traditions IM-CA84 41/2"d x 51/2"w x 28"h



Mission IM-CA80 41/2"d x 51/2"w x 28"h

Carved Collections





IM-CA58 2³/₄"d x 3"w x 6"h



4"d x 6"w x 9"h



IM-CA56 31/2"d x 31/2"w x 13"h



IM-CA63 9"d x 3¹/₂"w x 12"h




IM-3025 IM-3025 5/8"d x 25/16"w x 31/2"h 5/8"d x 33/16"w x 35/8"h 5/8"d x 20"w x 5"h







IM-7010-8 3/8"d x 2"w x 8'l





IM-CA29 2¹¹/₁₆"d x 3"w x 6"h



IM-CA30 4"d x 6"w x 9"h



IM-3002 1/2"d x 27/8"w x 27/8"h 3/4"d x 5"w x 5"h



IM-CA28



IM-3000 1"d x 20"w x 5⁵/₈"h



IM-CA59 9"d x 3¹/₂"w x 12"h



IM-7000-8 3/4"d x 2"w x 8'l

Carved Collections



Carved Collections and 28" Corbels are available in Maple, Cherry and Resin. Mission also available in White Oak.





IM-CA31 2¹¹/₁₆"d x 3"w x 6"h



IM-CA32 4"d x 6"w x 9"h



IM-CA33 3¹/₄"d x 3¹/₂"w x 13"h 9"d x 3¹/₂"w x 12"h



IM-CA60









5/8"d x 33/16"w x 27/8"h 1"d x 5"w x 41/2"h

 $1^{1}/_{2}$ "d x 20"w x $5^{3}/_{4}$ "h 1"d x 2"w x 8'l

IM-7001-8





IM-CA39 3"d x 3"w x 6"h



IM-CA38 4"d x 6"w x 9"h



IM-CA37 3¹/2"d x 3¹/2"w x 13"h 9"d x 3¹/2"w x 12"h





7/16"d x 27/8"w x 27/8"h 5/8"d x 5"w x 5"h




IM-3010



IM-3009 3/4"d x 20"w x 5⁷/8"h



IM-7003-8 3/4"d x 2"w x 8'l





IM-CA69 23/4"d x 3"w x 6"h



IM-CA68 4"d x 6"w x 9"h



IM-CA67 31/2"d x 31/2"w x 13"h







IM-3028 7/8"d x 27/8"w x 27/8"h 7/8"d x 51/2"w x 51/2"h 7/8"d x 20"w x 5"h

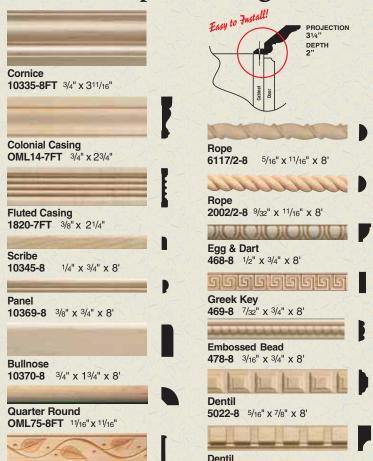


IM-3029

Ivy 425-8 11/32" x 13/4" x 8'

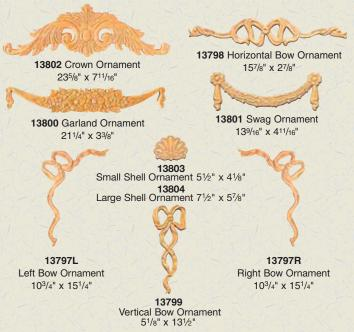
ELEMENTS[™] for Cabinetry

Maple Mouldings

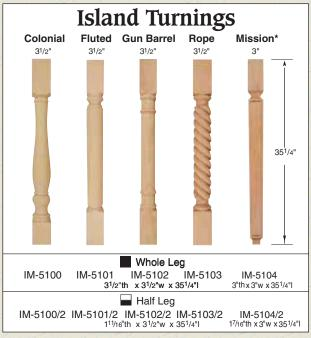


ELEMENTS

5475-8 3/8" x 3/4" x 8'







Island Turnings are available in Maple and Cherry. *Mission also available in White Oak.

Corbels



Ornaments are available in White Hardwood.

Decorative Accessories





807-7FT or 8FT WHW or Oak Fluted/Victorian Pilaster 3/4" x 4"

OMLCA-5 Beech

Pilaster Capital 13/8"x 31/8" x 6" Designed to fit the 807 Pilaster

E743PB WHW or Oak

Colonial Plinth Block 11/16"x 41/2"x 8"

846-7FT or 8FT WHW or Oak

Fluted/Victorian Pilaster 3/4" x 6"

OMLCA-3 Beech

Pilaster Capital 19/32" x 31/8" x 8" Designed to fit the 846 Pilaster

940PB WHW or Oak

Colonial Plinth Block 11/16"x 61/2"x 8"



Stair Brackets

OMLCA-50 Left & Right Available in White Hardwood or Oak. 115/16" x 73/8"

Left Bracket shown.

Pediments & Pilasters

The Georgian pediment adds a traditional touch. Enhance the look by adding inserts to match your decor. The keystone makes adjusting the pediment width easy.

(Max.opening: SGL.3', DBL.6') Available in White Hardwood or Oak. Inserts on singles are pre-affixed.



Georgian PED-01 SGL or DBL



Dentil PED-02 SGL or DBL



Fishtail PED-03 SGL or DBL



Greek Key PED-04 SGL or DBL

Order any FEXPRESS items pre-finished! **Species** White Hardwood Maple Cherry Oak Stains Light Maple Golden Oak Not Available Fruitwood Red Mahogany Porcelain Glaze White Antique White · Additional 2 week lead time for finishing **Paint** · Finished items are Colors non-returnable · Stain and Paint colors

PRIMED WHITE: 6' WHW Mantels, Surrounds and Pilaster Kits available for **MEAPHESS** delivery.

may vary from chart

Cornice Mouldings

Ideas in Wood

Ornamental® Mouldings is the acknowledged leader in the design and manufacture of solid wood architectural mouldings and accessories. Specializing in stain grade embossed and dentil patterns, we also offer a complete selection of cornice mouldings, chair rails, baseboards and door casings as well as pediments, decorative trim, ornaments, pilaster capitals and corbels. Our comprehensive line lets you achieve any decorative effect you wish to create.

All of our mouldings are manufactured out of solid hardwood to ensure a superior finish and easy installation. Every pattern is available in white hardwood and many are offered in distinctive red oak.

We can also run mouldings in other species of woods such as maple, cherry and walnut. For a truly unique look, custom designed mouldings are available by quotation. Ornamental® Mouldings products are available through fine millwork dealers throughout the U.S. and Canada as well as in selected locations around the world. Stock items are usually available for prompt delivery.

If only the finest decorative wood mouldings will create the look you desire, there is only one choice . . . Ornamental® Mouldings.

Colonial



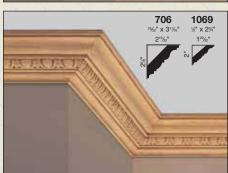


Embossed



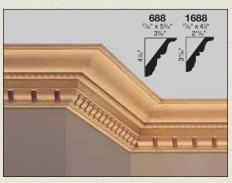


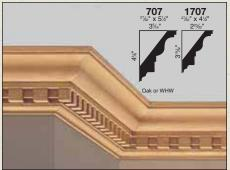


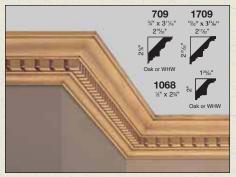




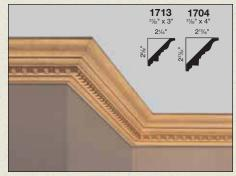
Dentil





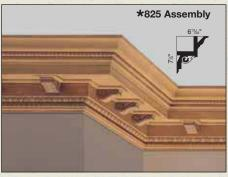






Assembly Mouldings


























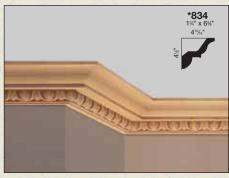


Curve with Confidence[™]

Ornaflex® precurved parts are available for all Ornamental® Mouldings patterns. They are manufactured out of high quality polyurethane resin and can be painted or


- stained to look exactly like wood. Oak graining is available to match with any of our oak lineal patterns. Ornaflex* parts are ideal for:
 - •Half and quarter circle windows
 - •Radius crowns
 - •Elliptical windows (template required)
 - •Round walls
- •Any radius or curved situation where wood cannot bend


Some radius restrictions apply on certain patterns.




*Denotes that the item is made to order (MTO) and setup charges apply.

Chair Rails



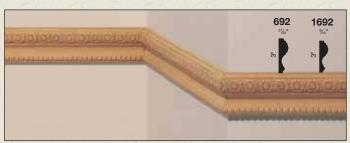








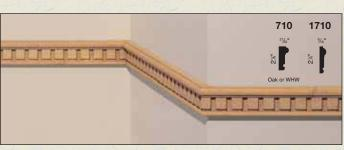












Backer StripFor applications that require a more massive look, Backer Strip #838 or 831 can be used in conjunction with most chair rail mouldings. *831 *838




*Denotes that the item is made to order (MTO) and set-up charges apply.

Curved Applications?

rna flex curved parts are available for all patterns shown. (See page 9 for additional information).


Baseboards







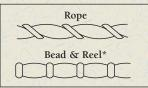
Motifs Panel Mouldings








*Denotes that the item is made to order (MTO) and setup charges apply.

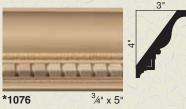


*Add BR to the item # for Bead & Reel Motif

Casings



Cornice



Baseboards








Impressions In Wood from...



For that very special room or project, Ornamental® Mouldings offers a complete suite of cornice, panel mouldings, baseboards and casings in two lasting and subtle motifs. Rope has long been a favoured motif in Europe and is currently gaining popularity in North America. Bead & Reel is a classic motif which never goes out of style.

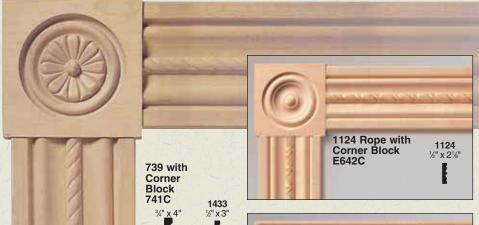




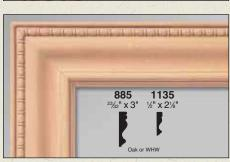
*1094 3/4" x 6"

maflex curved parts are available for all patterns shown. (See page 9 for additional information).

Door & Window Casings




















	Period Style Casings Available in Oak or WHW	
OML 16 Tudor %" x 3½"	OML 13 Georgian 11/6" x 31/2" WHW only	OML 15 Colonial %" x 3½"
OML 16A %" x 2'	3/4" OM	1 Colonial × 2¾" IL 14A × 2½"
OML 16B Backband	OML 57 Door Stop %"x 1½"	OML 115 Colonial %e" x 2'%" Oak only

Curved Applications?

mafflex curved parts are available for all patterns shown. (See page 9 for additional information).

Corner & Plinth Blocks Period Style Mouldings

These two accessories come in a variety of sizes and styles. Plinth and corner blocks add a finishing touch.





Rosette / **Bevel Edge**



Bull's Eye / Bevel Edge



Bull's Eye / Square Edge



CORNER & PLINTH BLOCKS AVAILABILITY All Available Corner Blocks & Plinth Blocks, Sizes and Materials

CORNER BLOCKS	US PLANT	CANADIAN PLANT	
Part No. Size	VHW OAK PINE rimed	WHW OAK PINE Primed	
Bull's Eye - Square Edges	W O III		
E642C 5/8" x 2-1/2" SQ	/ / /	111	
E935C 3/4" x 2-1/2" SQ	✓ ✓ ✓ STO	✓ ✓ STO	
E752C 13/16" x 2-3/4" SQ	111	✓ STO STO	
E913C 13/16" x 3" SQ	✓ STO	STO 🗸 🗸	
E886C 13/16" x 3-1/4" SQ	111	✓ ✓ STO	
E734C 13/16" x 3-1/2" SQ	///	111	
E751C 3/4" x 3-3/4" SQ	STO	STO	
E789C 13/16" x 3-3/4" SQ	111	STO STO 🗸	
E934C 13/16" x 4" SQ	✓ STO ✓	STO STO 🗸	
E740C 13/16" x 4-1/2" SQ	111	111	
755C 1-1/16" x 5-1/2" SQ	11	✓ STO	
E884C 1-1/16" x 5-3/4" SQ	ST0	STO	
Rosette - Square Edges			
E810C 5/8" x 2-1/2" SQ	///	✓ ✓ STO	
E1013C 3/4" x 2-1/2" SQ	STO STO	STO STO	
E979C 13/16" x 2-3/4" SQ	1 /	STO STO	
E1018C 13/16" x 3" SQ	STO	STO	
E736C 13/16" x 3-1/2" SQ	V / V	111	
E745C 13/16" x 3-3/4" SQ	/ /	STO STO	
E741C 13/16" x 4-1/2" SQ	111	✓ ✓ STO	
757C 1-1/16" x 5-1/2" SQ	7 /	STO STO	
Bull's Eye - Bevelled Edges		310 310	
E904C 13/16" x 2-1/2" SQ		///	
	STO	STO	
		STO STO	
E903C 1-1/16" x 3-1/4" SQ	//	STO STO	
E867C 1-1/16" x 3-1/2" SQ	√ √ √ STO ✓	STO STO	
E1000C 1-1/16" x 3-3/4" SQ			
E868C 1-1/16" x 4-1/2" SQ	V V V	STO STO STO	
869C 1-1/16" x 5-1/2" SQ	мто мто	MTO MTO	
Rosette - Bevelled Edges			
E915C 13/16" x 2-1/2" SQ	STO 🗸 🗸	STO 🗸 🗸	
E870C 1-1/16" x 2-1/2" SQ	111	STO STO STO	
E871C 1-1/16" x 3-1/2" SQ	111	111	
E872C 1-1/16" x 4-1/2" SQ	///	✓ STO STO	
873C 1-1/16" x 5-1/2" SQ	MTO MTO	MTO MTO	
Star - Bevelled Edges			
E1200C 1-1/16" x 3-1/2" SQ	✓	ST0	
PLINTH BLOCKS	US PLANT	CANADIAN PLANT	
Part No. Size	WHW OAK PINE	WHW OAK PINE	
Colonial Style - Square Edges	WHV OAK PINE	WHW OAK PINE	
E887PB 13/16"x2-1/2"x5-3/4"	✓ ✓ ✓ STO	✓ ✓ STO STO	
E1012PB 13/16"x2-3/4"x5-3/4"	STO STO 🗸	STO STO STO	
E914PB 1-1/16"x3"x6-1/2"	STO STO STO	STO STO STO	
E888PB 1-1/16" x 3-1/4" x 6-1/2"	111	✓ ✓ STO	
E889PB 1-1/16"x3-1/4"x8"	11	STO STO	
E742PB 1-1/16" x 3-1/2" x 6-1/2"	111	111	
E1010PB 1-1/16" x 3-3/4" x 6-1/2"	✓ STO ✓	STO STO 🗸	
E939PB 1-1/16" x 4" x 6-1/2"	STO STO	STO STO	
E937PB 1-1/16"x4"x8"	✓ STO	STO STO	
E743PB 1-1/16" x 4-1/2" x 8"	111	111	
940PB 1-1/16" x 6-1/2" x 8"	11	11	
Plain - Bevelled Edges		-	
E916PB 13/16"x2-1/2"x5-3/4"	STO STO 🗸	STO STO 🗸	
E1113PB 1-1/16"x2-3/4"x6-1/2"	STO	STO	
E917PB 1-1/16"x3-1/2"x6-1/2"	V V V	✓ STO STO	
E1011PB 1-1/16"x3-3/4"x6-1/2"	/ /	STO STO	
E938PB 1-1/16"x4"x8"	✓ ✓ ✓ STO	STO STO	
E980PB 1-1/16"x4-1/2"x8"	V 510	ST0	
✓ the pattern in that material is sto (Lead-time is 2 weeks).	ck at the location yo	u order from.	

- (Lead-time is 2 weeks)
- STO the pattern in that material is stock to order at the location that you order from BUT is stock at Ornamental's other plant. (Lead-time is 3 weeks) MTO the pattern in that material is made to order and is subject to

819

E886C

MOULDING COMPONENTS

Corner Block

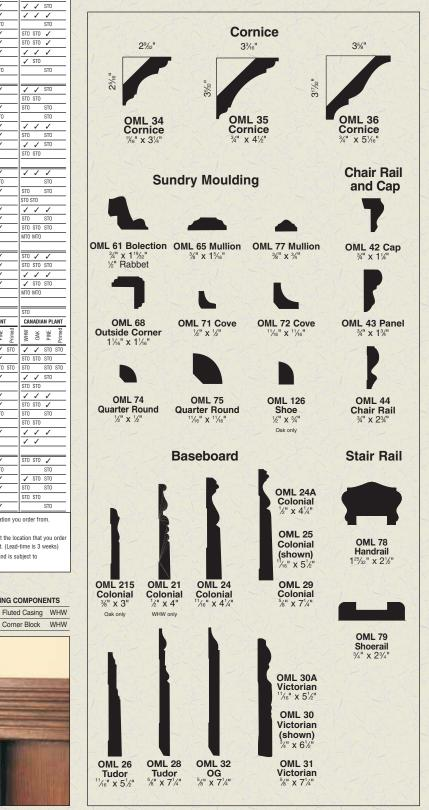
MOULDING COMPONENTS

1035	Baseboard	WHW
E888PB	Plinth Block	WHW
819	Casing	WHW

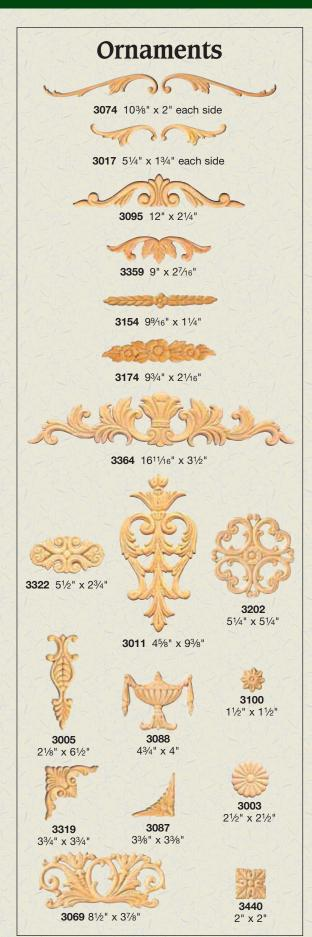





Whether restoring, renovating, or simply striving to achieve the feel of an era, Period Style Mouldings offer inclusive sets to complete the look. Colonial, Victorian, and Tudor styles are offered and can be used in conjunction with other accessories such as corner blocks.

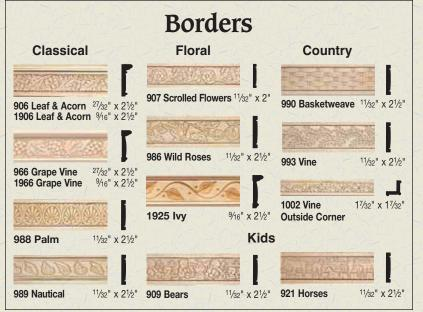


Decorative





*Available in White Hardwood (WHW) and Oak.



Barbour House Mouldings

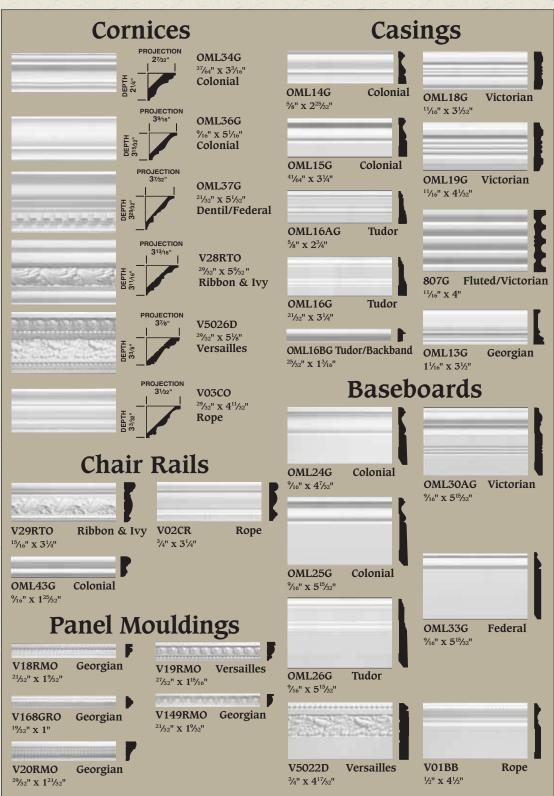







Gesso Coating is a primer long used in oil painting to ensure the smoothest possible surface on the canvas. Gesso Coating offers:

- High hide: Wood grain and characteristics, finger-joints and edge laminations which commonly show through with water-based primers are hidden.
- Smooth texture: "Orange peel" texture commonly seen in mouldings with water-based primers is eliminated.





Available From:

© 100M 07/2006 Ornamental Mouldings Ltd.

OML-FE/C



For more information:

289 Marsland Drive, P.O. Box 336 Waterloo, Ontario, Canada N2J 4A4 519-884-4080 Fax 519-884-9692 Toll Free 1-800-265-4506 3804 Comanche Road, P.O. Box 4068 Archdale, N.C., USA 27263-4068 336-431-9120 Fax 336-431-9104 Toll Free 1-800-779-1135

sales@ornamental.com

